## Other Eclipse Magnetics products

In addition to our range of Electromagnets we produce a range of high performance magnetic products for diverse applications.



Sub-micron filtration for industrial fluids



Workholding systems



Lifting and handling systems



Magnetic materials & assemblies



Foreign body removal - separation & detection systems



Heating system filters

## Eclipse Magnetics Worldwide

## Europe

Atlas Way Sheffield S4 7QQ England

**T** +44 (0)114 225 0600 **F** +44 (0)114 225 0610 europe@eclipsemagnetics.com

#### Representative:

## rldwide Americas 442 Millen Road, Unit 9, Stoney Creek

Stoney Creek Ontario, L8E 6H2, Canada

**T** +1 905-664-5585 **F** +1 905-664-7090 americas@eclipsemagnetics.com

## China

No. 168 Chengjian Road Minhang District Shanghai PR China

**T** +86 21 6434 8600 \*150 **F** +86 21 6434 6488 asia@eclipsemagnetics.com

## www.eclipsemagnetics.com

Eclipse Magnetics Ltd, Atlas Way, Sheffield, S4 7QQ, England

T +44 (0)114 225 0600 F +44 (0)114 225 0610 E info@eclipsemagnetics.com W www.eclipsemagnetics.com While every effort has been made to ensure the accuracy of the information in this publication please note that specifications may change without notice.







# Electromagnets

High performance electromagnets for hold and release applications



## Ideal for use in applications such as:

- Machine tools
- Door locking / holding
- Feeder mechanisms
- Short stroke / high force operations
- Textile machinery
- Audio equipment

- Automation
- Office machines
- Grill locking
- Packaging machinery
- Remote hold / release
- Electronic equipment

Armature Plates to suit



# **Energise to hold electromagnets**

### Electric current required to turn the magnet ON.

Power is removed to turn the magnet OFF.

Sturdy bright nickel plated cylinder, passivated with body mounting. High-quality permeable iron for low remanence. Armature plates to suit.

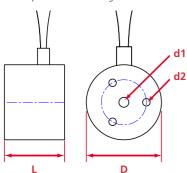
Operating voltage	12VDC, 24VDC & 240VAC (with rectified plug
	connector)
Connector options	Flying leads, two-pole connector and
	Hirschman connector
Mountings	Threaded holes in magnet rear face
Finish	Bright nickel plated with machined face
ED rating	100%
IP rating	54 (20 for the two-pole connector)



Standard operating voltage 0 0.09 0.18 0.27 0.36 0.59 1.00 1.59 2.00 4.00 240VAC 24VDC 12VDC Current Product no. Product no. Current Product no. Current Pull force (+/- 10%) тA mА тA Ν 20 M52180/24VDC M52180/12VDC 9 100 210 53 22 5 2 3 1 -25 M52172/24VDC 90 M52172/12VDC 180 150 51 22 12 2 8 4 M52173/24VDC M52173/12VDC 30 140 280 280 149 80 43 26 12 5 2 2 -40 M52174/24VDC 230 M52174/12VDC 440 550 276 144 83 57 30 14 7 5 3 Diameter M52175/240VA 40 M52175/24VDC M52175/12VDC 470 37 50 240 1000 655 442 282 187 87 24 19 6 mm 65 M52176/240VA 50 M52176/24VDC 340 M52176/12VDC 690 1670 1137 792 533 347 180 78 39 23 11 80 M52183/24VDC 580 M52183/12VDC 1116 2000 1560 1117 715 567 283 130 6.7 3.7 2 100 M52184/24VDC M52184/12VDC 940 1850 3600 2790 2230 1610 1360 1340 470 150 60 260

20, 25, 30mm diameter Free leads (500mm long)

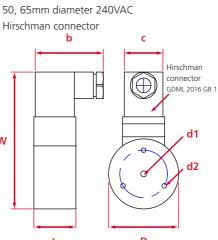
Leads: 1 red, 1 black 0.3mm square × 500mm long



40, 50, 65, 80, 100mm diameter, 12VDC & 24VDC Two-pole connector

а

b c c connecting block d1 d2 W



E	U			U			L	D		
Product no.	Dimension								PCD	Weight
	D	L	w	а	b	c	d1	d2		
			m	m					mm	g
12V and 24V units										
M52180/	20	18	-	-	-	-	M4	M3	14	36
M52172/	25	20	-	-	-	-	M4	M3	15	66
M52173/	30	24	-	-	-	-	M5	M3	18	108
M52174/	40	27	-	16	13	19	M5	M4	26	210
M52175/	50	30	-	16	13	19	M5	M4	34	364
M52176/	65	35	-	16	13	19	M8	M5	40	710
M52183/	80	38	-	16	13	19	M8	M6	50	1203
M52184/	100	43	-	16	13	19	M10	M6	75	2200
240V units										
M52175/240VA	50	30	98	-	50	30	M5	M4	34	408
M52176/240VA	65	35	111	-	50	30	M8	M5	40	744

A world leader in magnetic technology

# **Energise to release electromagnets**

### Electric current required to turn the magnet OFF.

Power is removed to turn the magnet ON.

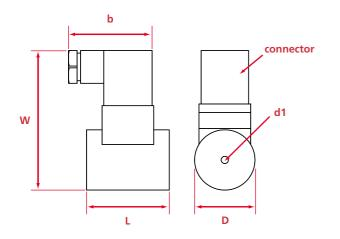
Sturdy bright nickel plated cylinder, passivated with body mounting. High-quality permeable iron for low remanence. Armature plates to suit.

Operating voltage	24VDC & 240VAC (with rectified plug connector)
Connector options	Hirschman connector
Mountings	Central machined hole in rear face of magnet
Finish	Bright nickel plated with machined face
IP rating	54
Duty Cycle	S2
Ambient working temp.	35°C



Hirschman connector

Voltage			Air gap mm									
	240VA	c	24 VD0	2	0	0.09	0.18	0.27	0.36	0.59	1.00	1.59
	Product no.	<b>Current</b> <i>mA</i>	Product no.	<b>Current</b> <i>mA</i>					(+/- 10%) V			
Diameter 35 mm 50	M52177/240VA M52178/240VA	50 40	M52177/24VDC M52178/24VDC	240 350	250 500	91 317	51 208	32 151	23 116	17 73	- 47	- 28



Product no.		Weight						
	D	L.	b	w	W connector			
		m	т				g	
M52177/24VDC	35	48	50	78	Hirschman style	M5	352	
M52178/24VDC	50	63	50	94	Hirschman style	M5	874	
M52177/240VA	35	48	50	81	Hirschman	M5	354	
M52178/240VA	50	63	50	97	Hirschman	M5	880	

## **Armature plates**

To fit both types.

	Product no.	Diameter mm	Height mm	Screw	To suit unit diameter mm	Weight g
0	M52171/25ARM	25	3	M3	25	15
$\sim$	M52171/30ARM	30	4	M4	30	30
	M52171/40ARM	40	5	M4	35, 40	50
	M52171/50ARM	50	6	M4	50	100
	M52171/65ARM	65	8	M5	65	210
	M52171/80ARM	80	10	M6	-	400
	M52171/100ARM	100	12	M10	100	740

To achieve the optimum pull force 100% contact area must be achieved using the recommended armature plate. The force will be affected if other material specifications, thicknesses and surfaces are used, or if the armature fails to make positive contact over the full diameter of the face of the magnet. Where misalignment is likely to be an issue we recommend that an oversized armature plate is used to ensure 100% full contact, this however will reduce the stated pull force by approximately 10%.



A world leader in magnetic technology